Two hand safety Modules ND12D





- Safety Category III C according to EN 574
- Safety Category 4 according to EN 954-1
- 2 NO safety outputs
- 1 PNP auxiliary output
- 1 NC relay auxiliary output
- Dual channel input
- Max delay between input 500 ms
- Automatic RESET
- Self monitoring
- Failure diagnosis by LEDs
- Approvals: TÜV NORD, UL

Product Description

Two hand Safety module according to EN 60204-1, EN 292-1 /-2, EN 574 and EN 954-1, safety category IIIC according to EN 574.

These safety modules are suited to be used in applications at the highest risk level as presses and punches.

Ordering Key

ND12 D 230

Housing —	
Application	
• •	
Controlled Devices ———	
Safety Outputs	
Safety Category —	
Power Supply	

Type Selection

Power supply	References
24 VAC/VDC	ND12D
110 VAC	ND12D110CG
230 VAC	ND12D230CG

Electrical Specifications

Power supply ND12D	24 VAC -15/+10% 50-60 Hz 24 VDC -15/+10%	Auxiliary output Resistive loads AC1 Small inductive loadsAC15	5 A @ 230 VAC 1.5 A @ 230 VAC
ND12D110CG ND12D230CG	110 VAC -15+10% 50-60 Hz 230 VAC -15+10% 50-60 Hz	Contact fuse protection	6 A fast or 4 A delayed
Power consumption	4 VA /4 W	Insulation voltage	Pollution degree: 2 Overvoltage Cat.: 3/250 V
Safety outputs	2 NO		24 VAC/DC xxx AC
Auxiliary outputs	1 NC Relay 1 PNP	Supply to input Supply to output	none 4 kV 1.2/50μs 4 kV 1.2/50μs 4 kV 1.2/50μs
Contact ratings Safety output Resistive loads AC1 Small inductive loadsAC15 DC13	8 A @ 230 VAC 3 A @ 230 VAC 4 A @ 24 VDC	Input to output	4 kV 1.2/50μs 4 kV 1.2/50μs

Time Specifications

Delay on energisation	< 150 ms
Delay on de-energisation	< 30 ms
Recovery time	≥ 30 ms
Channel simultaneity	< 500 ms

Environmental Specifications

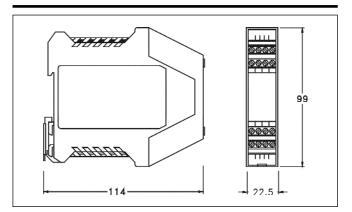
Operating temperature	-25°C + 55°C
Storage temperature	-25°C + 65°C

Mechanical Specifications

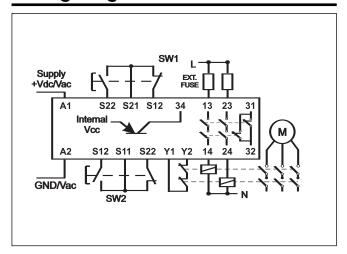
Protection degree terminals	IP 20	Max cross section	
Protection degree housing	IP 40	of external conductors	2.5 mm² flexible wire
Housing material	Polyamid PA6.6		2.5 mm² rigid wire
Housing type	22.5 housing models	Dimensions	22.5 x 99 x 114 mm
Mounting	DIN rail	Weight ND12D ND12D110CG, ND12D230CG	170 g 240 g



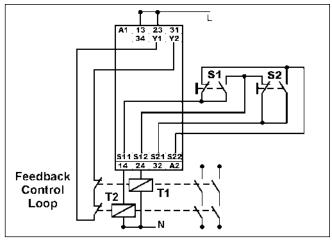
Dimensions



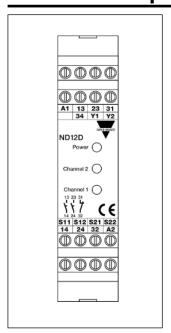
Wiring Diagrams



Application



Connection Sample



Connections

Connection
+24 VDC or AC supply
GND or AC supply
First input button (S1)
Second input botton (S2)
Feedback control loop
PNP aux output (collector of a PNP transistor with emitter connected internally to Vcc)
First safety output (NO)
Second safety output (NO)
Relay auxiliary output (NC)